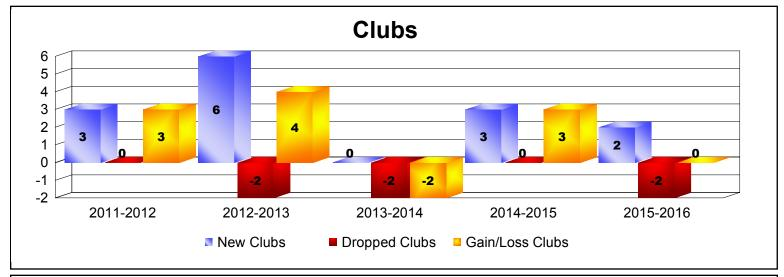
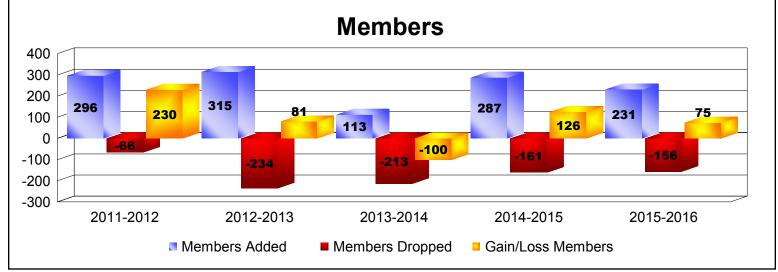
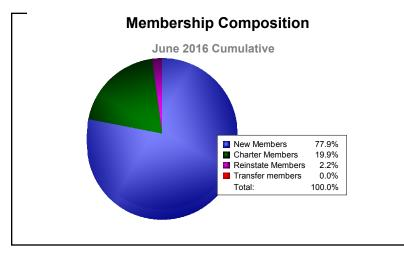
District D 6

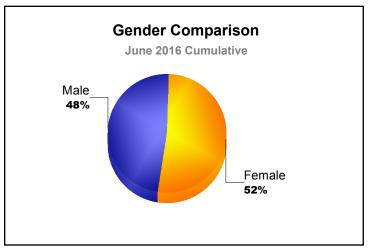
As of June 2016 Cumulative

Year	New Clubs	Dropped Clubs	Gain/ Loss Clubs	New Members	Charter Members	Reinstate Members	Transfer Members	Total Member Added	Total Members Dropped	Gain/ Loss Members
2011-2012	3	0	3	138	85	70	3	296	-66	230
2012-2013	6	-2	4	65	178	66	6	315	-234	81
2013-2014	0	-2	-2	106	4	3	0	113	-213	-100
2014-2015	3	0	3	177	86	24	0	287	-161	126
2015-2016	2	-2	0	180	46	5	0	231	-156	75
Average	3	-1	2	133	80	34	2	248	-166	82









MBR0065 Page 1 of 1 9/15/2016 10:46:36AM